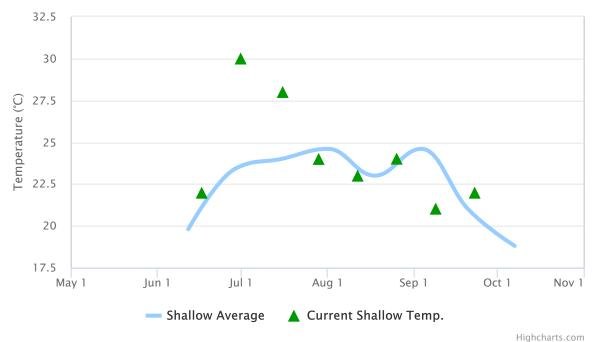
Big Bowman Lake – Water Temperature

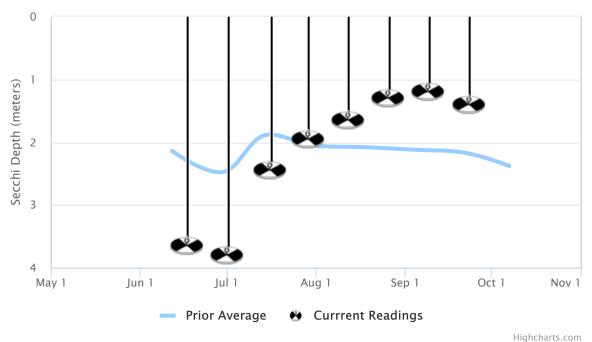
Comparing 2018 with Prior Averages



The latest shallow water temperature reading is around the average of prior year readings for the period September 16 to 30. This year's shallow water temperature readings are tending to be higher than normal when compared to the average of readings collected from 2013 to 2017.



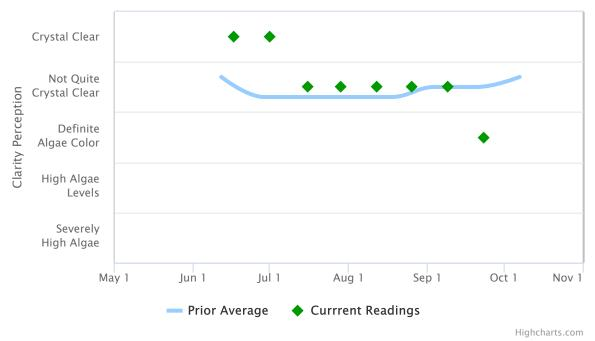
Comparing 2018 with Prior Averages



The latest Secchi disk reading is the least favorable recorded for the period September 16 to 30. This year's Secchi disk readings are tending to be worse than normal when compared to the average of readings collected from 2013 to 2017.

Big Bowman Lake – Lake Perception – Clarity

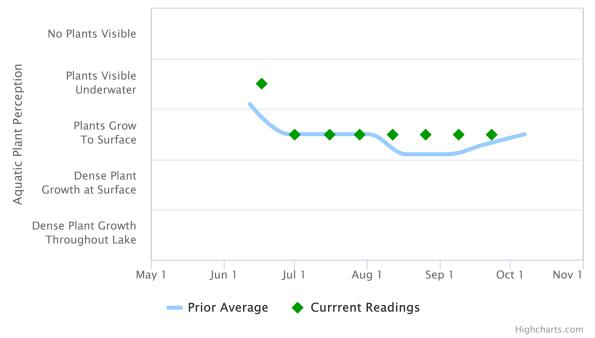
Comparing 2018 with Prior Averages



The latest water clarity perception is less favorable than the average prior year readings for the period September 16 to 30. This year's water clarity perceptions are tending to be higher than normal when compared to the average of readings collected from 2013 to 2017.

Big Bowman Lake - Lake Perception - Plants

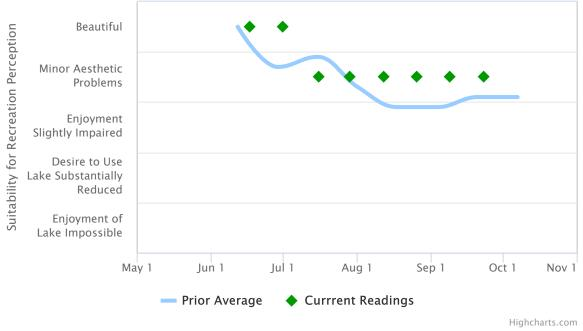
Comparing 2018 with Prior Averages



The latest aquatic plant perception is around the average of prior year readings for the period September 16 to 30. This year's aquatic plant perceptions are tending to be higher than normal when compared to the average of readings collected from 2013 to 2017.

Big Bowman Lake - Lake Perception - Recreation

Comparing 2018 with Prior Averages



The latest recreational use perception is around the average of prior year readings for the period September 16 to 30. This year's recreational use perceptions are tending to be higher than normal when compared to the average of readings collected from 2013 to 2017.